### Density (Consistency) Meter LQ Series

MAIN	SPECIFICAT	IONS		
Style		LQ500 Spool style		
Mounting style		Separate type		
Size (mm)		50 80, 100, 150, 200, 250, 300 2" 3",4",6",8",10",12"		200, 250, 300
(inch)				,10",12"
Span (*1, *2)		2 to 50 %TS	1 to 50 %TS	
Repeatability (*1, *3)		+/-0.02 %TS	+/-0.01 %TS	
Resolution (*1, *3)		0.002 %TS	0.001 %TS	
Max. Conductivity		20 mS/cm	80mm( 3" )	16 mS/cm
			100mm( 4" )	15 mS/cm
			150mm( 6" )	10 mS/cm
			200mm( 8" )	8 mS/cm
			250mm( 10" )	8 mS/cm
			300mm( 12" )	6 mS/cm
Process temperature (No freezing)		0 to 100 deg.C (32 to 212 deg.F)		
Environment condition (No condensation)		Standard: 0 to 50 deg.C (32 to 122 deg.F) Option: -20 to 50 deg.C (-4 to 122 deg.F)		
C1	Detector	IP67, Water tight		
Structure	Converter	IP65, Water tight		
Connection method		ANSI 150, DIN 16, DIN 10, JIS 10K		
Power supply		100 to 240 Vac, 50/60Hz		
Material	Main pipe(probe)	SCS 14A cast (Equivalent to 316 SS)		
	Converter case	Steel plate with polyurethane coating		
	RF part case of detector	Steel plate with polyurethane coating		
Output signal		Density (Consistency) measurement output (4 to 20 mAdc analog signal) Density (Consistency) fault or Maintenance signal (Solidstate contact)		
Input signal		Externally synchronized input signal (dry "make" contact)  Density multiplier switching signal, etc		
Power consumption		Approximately 15 VA (100 Vac) Approximately 25 VA (240 Vac)		
Approvals		FCC, UL Class I, Division 2, Groups A, B, C and D hazardous locations(Note4)		

Please refer to the specification sheet in detail.

The material to be measured must be fluid and be filled evenly with no voids.

Note 1: TS: Total Solids (= Dissolved solids + Suspended solids)

Note 2 : Span = Upper range - Lower range Note 3 : Equipment ability.

Note 4 : Only detector. Converter is suitable for use in non-hazardous location only.





#### ISO9001 Certified.

ISO14001 Certified.

The works producing the LQ Series is registered as an environment management system factory specified by ISO14001.

#### Toshiba Infrastructure Systems & Solutions Corporation

72-34, Horikawa-cho, Saiwai-ku, Kawasaki-shi, Kanagawa 212-8585, Japan Tel: +81-44-576-6755 Fax: +81-44-548-9547

International Corporation IInstrumentation and Control Systems Motors & Drives Division Houston U.S.A Tel: +1-713-466-0277 Fax: +1-713-466-8773

**Safety Instructions** 

Misuse of product can result in property damage or human injury. Read related manuals carefully before using this product.

Specifications are March, 2024 and subject to change without notice. For further information, please contact your nearest Toshiba Representative or International Operations-Producer Goods.

> International Corporation Pty., Ltd. Sydney Australia Tel: +61-2-8867-6200

Fax: +61-2-9624-7104

# **TOSHIBA**

Density (Consistency) Meter

# **LQ Series**



# **Density (Consistency) Meter**

# L C Series

# The LQ Series Puts You In Control of Your **Product Quality.**

Toshiba's Microwave Density (Consistency) Meter LO series use a new principle, microwave phase difference measurement, to determine the density (consistency) of fluids flowing through pipes.

This exploits the way a fluid's density (consistency) affects the propagation of microwaves when they pass through it. This allows the reliable measurement of the fluid's density (consistency) by monitoring the difference in microwave phase between the original wave and one passed through the measured fluid (refer to right diagram). Unlike that done by monitoring the attenuation of a transmitted wave, measuring fluid density (consistency) by observing a wave's phase difference is unaffected by flow velocity and hardly to the affect such as contaminations.

This method therefore provides excellent measurement precision in the field. On the whole, reliability is high and maintenance requirements are minimal since the equipment has no moving parts and no projections inside the piping.

#### **MAIN APPLICATIONS**

#### Wastewater Industry

Raw sludge, excess sludge, mixed sludge, digested sludge, dehydrated sludge

#### Paper pulp Industry

Consistency measurement of L-material (broad-leaved tree-hardwood) /N-material (needle-leaved tree) /hemp pulp, GP (groundwood pulp) /TMP (thermomechanical pulp) /DIP (deinking pulp), bleached pulp/unbleached pulp, various additives, pulp sludge, etc.

#### Building material Industry

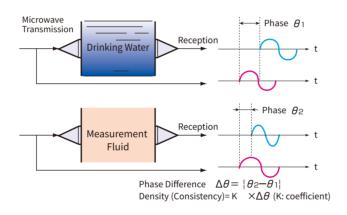
Consistency measurement in various production processes such as press materials & ceiling materials, etc.

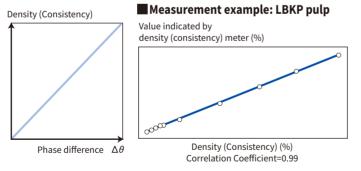
#### **Food Industry**

Concentration measurement in the production process such as starch, sugar, evaporated juice and other food slurries. Moisture measurement in water such as cream cheese and evaporated juice.

#### **MEASUREMENT PRINCIPLE**

The figure below illustrates the clear linear relationship between fluid density (consistency) and phase  $\,\theta_1$  and phase  $\,\theta_2$  (i.e., phase difference) of a wave transmitted through drinking water (0% density or consistency) and that passed through another fluid of different density (consistency) and comparing them against the wave's original phase.



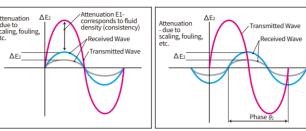


#### **FEATURES**

#### Accurate measurements are achieved since contaminants do not easily affect the phase difference measurement.

Since contaminants do not easily affect the LQ series there is an excellent direct relationship between the phase difference and the concentration.

Accurate measurement is realized over a wide range from low concentration to high concentration.



#### Conventional ultrasonic and ontical measurement

Attenuation ΔE<sub>2</sub> : that results from scaling or fouling causes measurement errors in the positive direction

# measurement

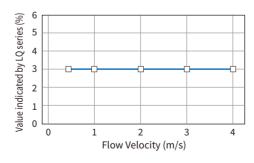
Because scaling, fouling do not easily affected phase, measurements are guaranteed to be accurate and reliable

#### **Continuous in-line** measurement

Installation into piping allows continuous density (consistency) measurement of any fluid flowing through the system.

#### Impervious to flow velocity

No moving parts means measurements are unaffected by flow velocity.



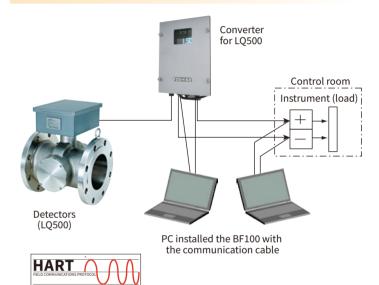
#### High reliability, easy maintenance

No moving parts and no in-line projections guarantee high reliability and minimal maintenance requirements.

The absence of moving parts also greatly reduces costs for consumables like O-rings and bearings.



#### **Configuration diagram for communication**



\* HART protocol ... HART (Highway Addressable Remote Transducer) protocol is a communication protocol for industrial sensors recommended by Note: HART protocol can be available only with the Toshiba's communicator such as BF100.

#### **Easy operation**

Setting the measurement range and calibrating the meter are easily done via key operations while viewing the display.

