TOSHIBA

MICROWAVE POWER GaAs FET TIM0910-15L

MICROWAVE SEMICONDUCTOR TECHNICAL DATA

FEATURES

- **·BROAD BAND INTERNALLY MATCHED FET**
- ·HIGH POWER
- P1dB= 42.0dBm at 9.5GHz to 10.5GHz

·HIGH GAIN

G1dB= 7.0dB at 9.5GHz to 10.5GHz

HERMETICALLY SEALED PACKAGE



CHARACTERISTICS	SYMBOL	CONDITIONS	UNIT	MIN.	TYP.	MAX.
Output Power at 1dB Gain Compression Point	P1dB	VDS= 9V IDSset= 4.0A f = 9.5 to 10.5GHz	dBm	41.0	42.0	_
Power Gain at 1dB Gain Compression Point	G1dB		dB	6.0	7.0	
Drain Current	IDS1		А		4.5	5.5
Gain Flatness	ΔG		dB			±0.8
Power Added Efficiency	ηadd		%		31	
3rd Order Intermodulation Distortion	IM3	Two Tone Test Po= 30.0dBm, ∆f= 5MHz (Single Carrier Level)	dBc	-42	-45	
Drain Current	IDS2		А		4.5	5.5
Channel Temperature Rise	∆Tch	(VDS X IDS + Pin – P1dB) X Rth(c-c)	°C			100

RF PERFORMANCE SPECIFICATIONS (Ta= 25° C)

Recommended Gate Resistance(Rg): 100 Ω

ELECTRICAL CHARACTERISTICS (Ta= 25°C)

CHARACTERISTICS	SYMBOL	CONDITIONS	UNIT	MIN.	TYP.	MAX.
Transconductance	gm	VDS= 3V IDS= 4.8A	S	_	3.0	_
Pinch-off Voltage	VGSoff	VDS= 3V IDS= 145mA	V	-1.5	-3.0	-4.5
Saturated Drain Current	IDSS	VDS= 3V VGS= 0V	A		10.0	
Gate-Source Breakdown Voltage	VGSO	IGS= -145 _µ A	V	-5	_	_
Thermal Resistance	Rth(c-c)	Channel to Case	°C/W		2.0	2.5

The information contained herein is presented as guidance for product use. No responsibility is assumed by TOSHIBA INFRASTRUCTURE SYSTEMS & SOLUTIONS CORPORATION (hereinafter, referred to as "TISS") for any infringement of patents or any other intellectual property rights of third parties that may result from the use of product. No license to any intellectual property right is granted by this document. The information contained herein is subject to change without prior notice. It is advisable to contact TISS before proceeding with design of equipment incorporating this product.

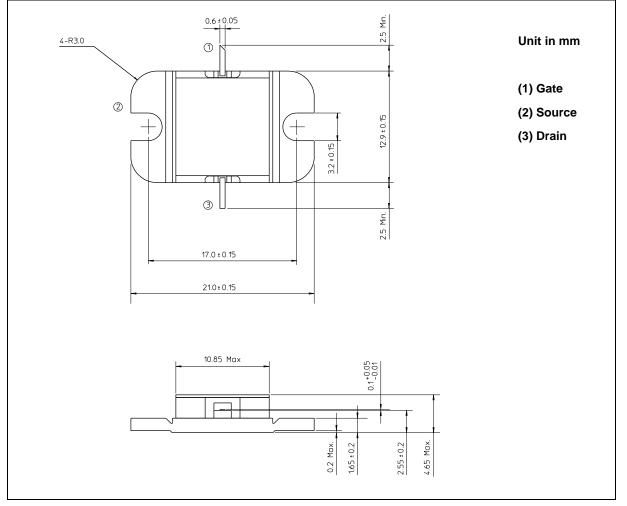
TOSHIBA

MICROWAVE SEMICONDUCTOR TECHNICAL DATA

ABSOLUTE MAXIMUM RATINGS (Ta= 25°C)

CHARACTERISTICS	SYMBOL	UNIT	RATING
Drain-Source Voltage	VDS	V	15
Gate-Source Voltage	VGS	V	-5
Drain Current	IDS	A	11.5
Total Power Dissipation (Tc= 25°C)	PT	W	60.0
Channel Temperature	Tch	°C	175
Storage	Tstg	°C	-65 to +175

PACKAGE OUTLINE (2-11C1B)



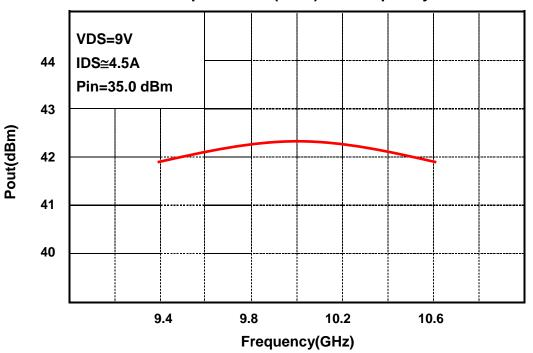
HANDLING PRECAUTIONS FOR PACKAGE MODEL

Soldering iron should be grounded and the operating time should not exceed 10 seconds at 260°C or 3 seconds at 350°C.

TOSHIBA

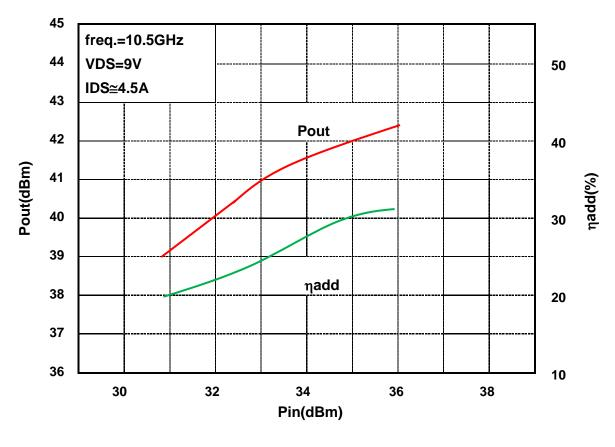
MICROWAVE SEMICONDUCTOR TECHNICAL DATA

RF PERFORMANCE

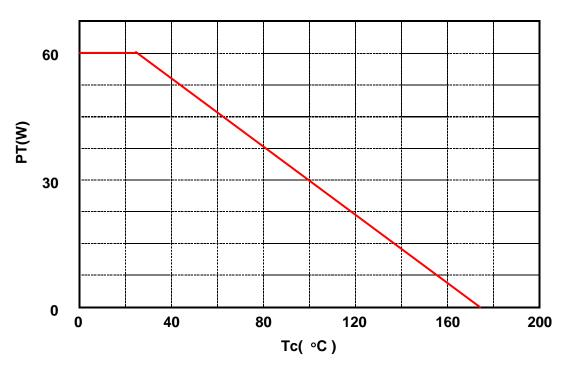


Output Power (Pout) vs. Frequency

Output Power(Pout) vs. Input Power(Pin)



MICROWAVE SEMICONDUCTOR TECHNICAL DATA



Power Dissipation(PT) vs. Case Temperature(Tc)



